WELCOME



Reading at Arbury Primary School
Kathy Whiting (Asst Head), Sophie Evans (Inclusion Leader), Laura Townsend (class 1 teacher)

- 1. Overview of ERR (Early Reading Research) including demonstration lesson
- 2. Home reading/diaries/book bags Mrs Whiting
- 3. Group reading Miss Townsend
- 4. Reading games Mrs Evans
- 5. The importance of being read to.. story time....



Background




- ERR stands for Early Reading Research.
- It uses very effective approaches to improving standards in reading/writing/spelling; ensuring all children reach age appropriate standards; preventing the occurrence of reading difficulties.



What does it teach?

It teaches 26 letter sounds, 35 letter combinations (sh, th, ck, wh, ur, ai etc) and 100 high frequency words/vocabulary (+ suffixes and prefixes in Y2)



The 15 minute session happens 2 or 3 times a day

- 1. 2 minutes of 'synthesis' (putting sounds together to help reading) ORAL
- 2. 2 minutes of 'segmentation' (starting with the whole word and breaking it up, this helps with writing and spelling) ORAL
- 3. 2 minutes of 'phonics' VISUAL
- 4. 2 minutes of 'sight vocabulary' VISUAL
- 5. 7 minutes of reading a big book



Demo lesson!

Welcome to the lovely Class 1.

		ch		
chin	rich	sketch	chump	chap
witch	chest	chop	chug	ditch
much	snatch	chink	branch	chip
chum	catch	rich	check	fetch

4 letter words

snaz **	crin	spit	gelt 🛬	slot
bulb	frog	drum	kept	bank
mist	sink	smog	twip 🚁	glad
swam	stip 🛖	lisp	hand	trap
gulp	jumb **	sink	camp	left

3 letter words

fan	pod	peg	bat	ham
get	сір 🛬	not	rug	kit
but	sob	yes	bex 🛬	rat
jog	fup 🚁	rib	ned *	lek *
top	set	rob	bog	tix 🚁

2 letter words

am	ex	ip 🛬	at	ир
ib 🛎	on	ox	am	ар 🛎
in	it	am	on	ир
on	in	ар 🛎	OZ 🌞	en 🌞
ир	on	if	at	on

Now letters and words you have to learn off by heart...



а	t	m	S
i	f	d *	r
0	g	l	h
и	С	b*	n
k	ν	e	q
W	j	y z	х р



The first 16 words



а	in	of	to
and	is	that	was
he	it	the	went
I	my	then	with*



The next 24 words



am	are	at	come
for	had	has	have
her	his	little	me
one	out	saw	see
she	some	there	they
this	we	when	go


about	could	make	take
after 💮	did	new	their
all	do	next	then then
an	down	not	three
as	from	now	time
away	get	off	today
back	got	old	too
be	here	on	two
ир	him	once	because
big	into	other	us
but	last	our	very
by	like	over	were
call	live	put	what
came	look	said	will
can	made	so	you



DEFINITIONS

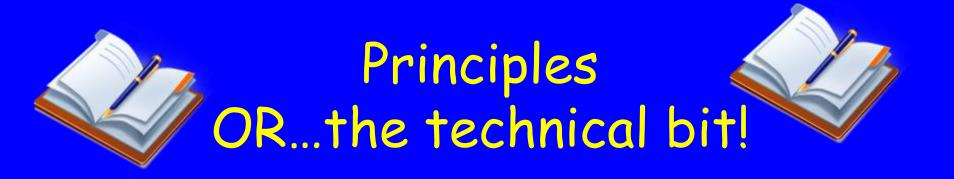


<u>carnivore</u>— is a dinosaur that ate meat.



Big book

- · Synthesis (helps us learn to read)
- · Segmentation (helps us learn to spell)



- 1. short focussed sessions spread through the day
- 2. a range of real books
- 3. identifying the order in which new skills are taught
- 4. teaching one skill at a time
- 5. 'Interleaved learning'...revisiting the old while learning the new
- 6. 'Meta cognition'...teachers and children have an understanding of why certain ways of teaching are more effective than others; children are told 'We are going to do some synthesis, this helps us learn to read'
- 7. Teaching to fluency ie not pausing, just knowing it

Guided Reading

Miss Townsend sharing classroom reading



Phonics -Mrs W



- Children are expected to be able to decode real and fake words using knowledge of combinations.
- Eg flarg and quorg and skarld and quigh and voisk and strabe....useful stuff!

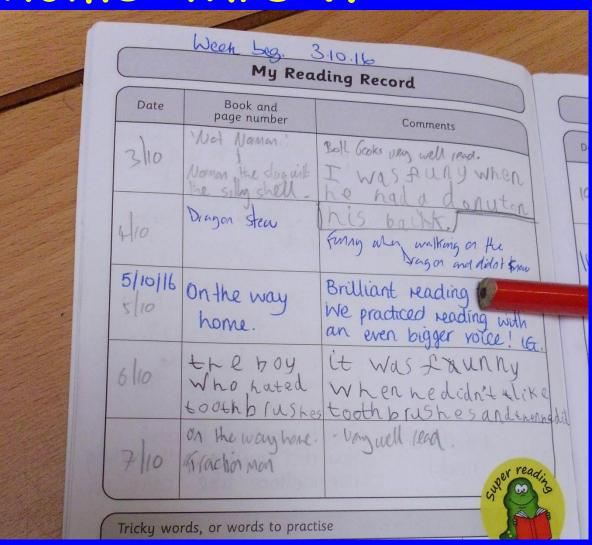
Mrs Evans

Links to reading-games

At home- Mrs W

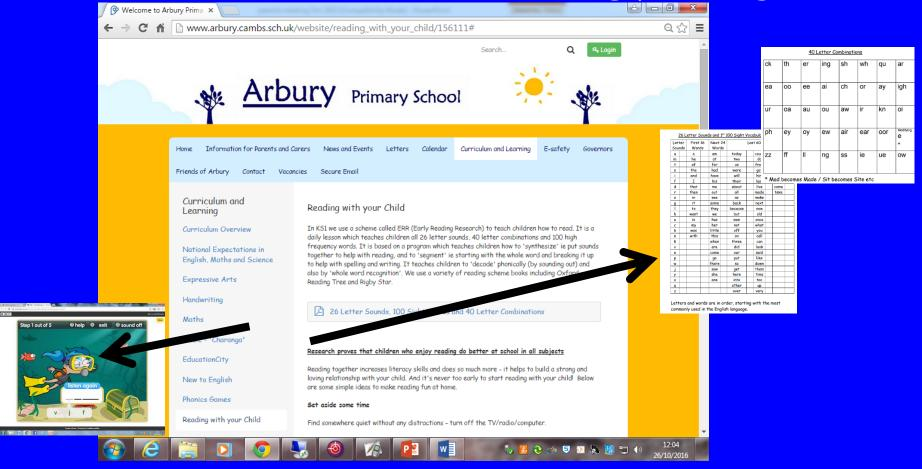
- Home reading
- Book bags
- Reading diaries





At home

- The importance of story time everyday
- Website links for families including phonics games




Website

New section called Stories, Songs and Rhymes







Spring 2 Class Texts



Reception classes are reading Tyronnosourus Drip by Julia Donaldson. It links with their dinesaur topic.



Year I classes are reading The Flower by John Light. It links with their "Growing" topic.

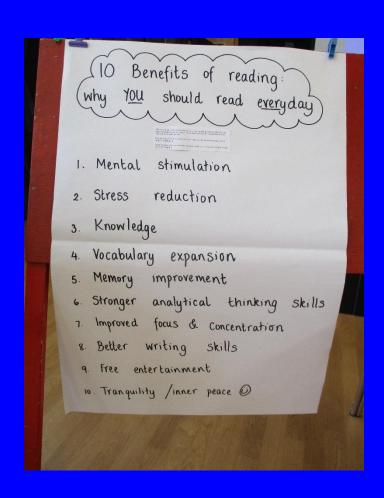


Year 2 classes are reading Fantastically Great Women Who Changed The World by Kate Pankhurst. It links with their Rosa Parks topic.

Why read with your child?

- Many studies show that reading to babies and toddlers give them a head start in life
- Children who enjoy reading not only do better in language and literacy, but in all the different subjects too
- By consistently reading to your child every day you are teaching them to concentrate and sit still for longer periods
- Reading together encourages thirst for knowledge
- Reading together creates a bond, especially if you have been at work all day, it is a cosy, relaxing time to spend curled up together
- It is good for relaxation, takes you to other worlds, and helps with good mental health
- Physical contact (snuggling) while reading releases happy hormones

Why read yourself?



Professor Dora Alexopoulou

 "The simplest and most effective way to develop vocabulary and sentence structure is to read to your child in

home language".

Favourites

Please take and enjoy.



MAIN MESSAGES

- Teach letter sounds rather than names
- Read with your child every bedtime
- Ask questions about the story
- · Let your child see you reading
- If you are raising your child bilingually, read in both languages
- Visit the local library and borrow books
- · Borrow and share your child's class text
- Make reading a pleasure not a chore..ENJOY!

Thank you for coming.

 Any thoughts, comments or questions?